

Purpose: To access the Mercy College student information system.


Process:

EmpowerMe provides access to grades, course registration, schedule, transcripts, degree audit, financial information, and more. After applying to Mercy College, you are prompted to create an EmpowerMe account. This account holds important information that will be pertinent through the admissions process to graduation and beyond as an alumnus of Mercy College.

To Log In:

- 1) Log into your student account by going to https://mercycollege.edu.
- 2) Select the Menu button on the top right of the page, followed by the My Mercy link.





3) Select EMPOWER ME!.

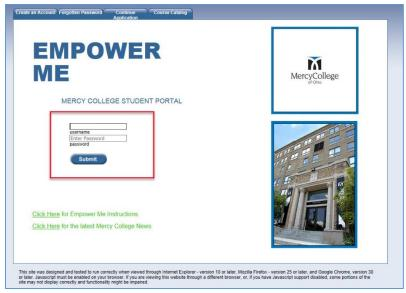


Last Updated: March 4, 2019 Page 1 of 2



Log In/Out of EmpowerMe

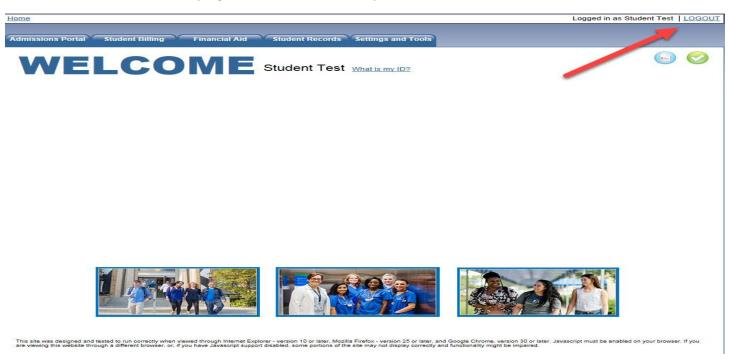
- 4) Type in your username and password.
 - a. Students are prompted to create an EmpowerMe username and password after submission of an admission application to the college. Questions regarding your EmpowerMe account should be directed to registrar@mercycollege.edu.



5) Select Submit.

To Log Out:

1) Select LOGOUT in the top right hand corner of the EmpowerMe screen.



Last Updated: March 4, 2019 Page 2 of 2