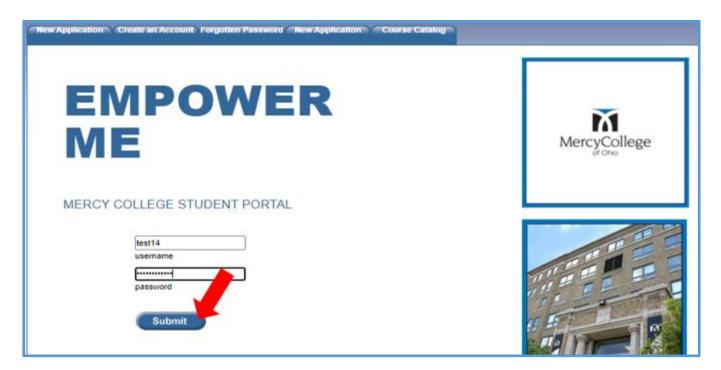
## Empower Me Two-Factor Authentication



Purpose: The two-factor authentication security validation code is an additional layer of protection used to ensure the security of Empower beyond just a username and password.

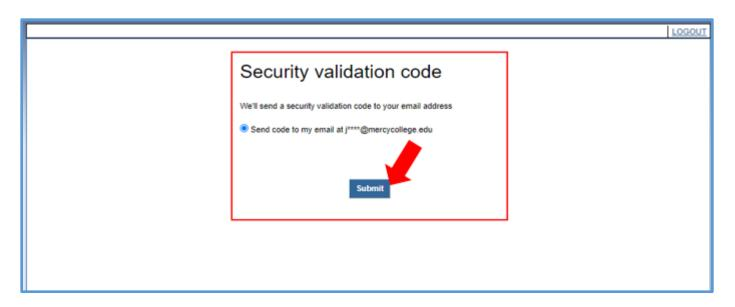
## Process:

- 1) Log in to Empower Me with your username and password.
- 2) Click Submit.

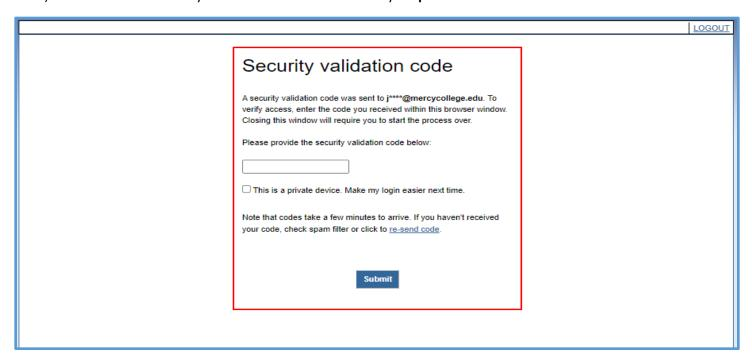


Last Updated: February 7, 2023

3) Click Submit.



4) A six-character security validation code will be sent to your **personal email address**.



5) Log in to your personal email to get your security validation code.

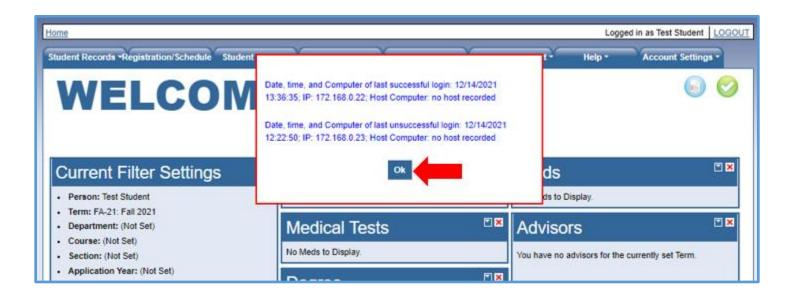
Note – This is the email address you have set in Empower as your personal email address.



- 6) Enter the security validation code from your email.
- 7) If your PC or laptop is a **private device** and you prefer not to see this validation moving forward, select "**This is a private device. Make my login easier next time**."
- 8) Click Submit.



9) Click OK. This will complete the login process and take you to the Empower menu.



If you encounter any issues, please contact Mercy College IT at 419-251-9898.